The kingdom of heaven is like a hidden treasure.

Find these treasures hidden in the field below.








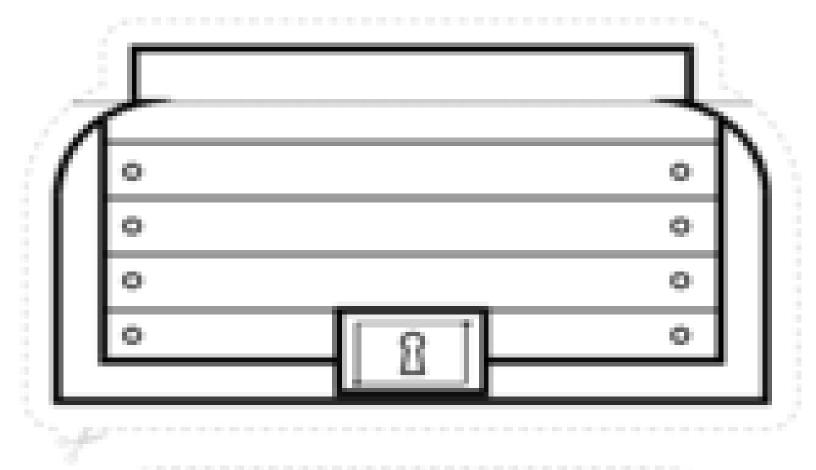


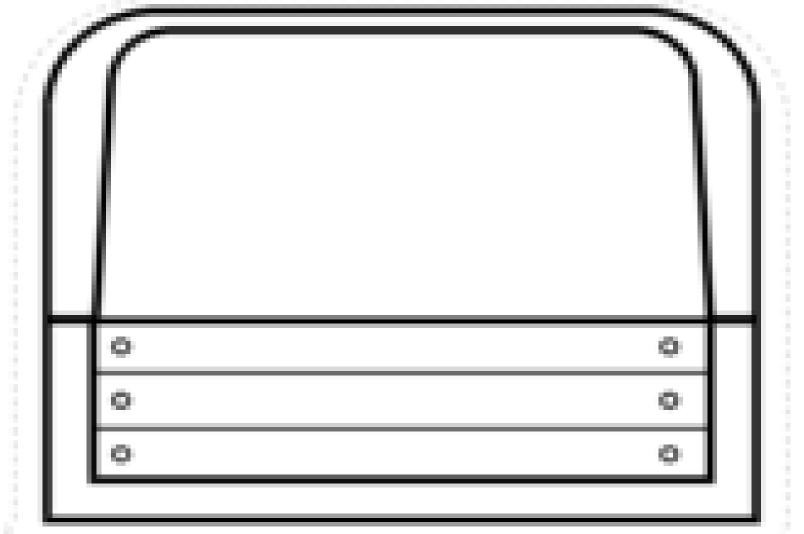







Jesus told parables to teach people about the Kingdom of God. In one famous parable, he said that the Kingdom of God is like a mustard seed – it will start small and then grow! (Mark 4:30-32)







- With a scissors, trim out the treasure chest as well as the rectangular center from it. Discard excess paper.
- Now grab your clear contact paper. Cut out TWO pieces that are bigger than the treasure chest cutout.
- Remove the backing from one piece of contact paper. Lay it on a flat surface. Place the treasure chest cutout, face down, on the contact paper.
- Decorate the inside of the chest however they like {sequins, glitter, etc.)
- When finished decorating, grab the second piece of contact paper.
- Peel off the backing and place it on top of the other piece of contact paper, moving your hand around to "squish" everything together.
- To finish off the **Stained Glass Treasure Chest** craft, use your scissors to trim out the chest/remove the excess contact paper. Then display proudly on a window with tape!!!

Find the following images as **Jesus blesses the children**: Dove, Baptism, Commandments, Love, and Prayer.



